

# DBS36/50

**INCREMENTAL ENCODERS** 



## DBS50E-S5EK01000 | DBS36/50

**INCREMENTAL ENCODERS** 



Ordering information

Туре	Part no.
DBS50E-S5EK01000	1060694

Illustration may differ



Other models and accessories → www.sick.com/DBS36\_50

### Detailed technical data

Performance	
Pulses per revolution	1,000
Measuring step	90° electric/pulses per revolution
Measuring step deviation	± 18° / pulses per revolution
Error limits	± 54° / pulses per revolution
Duty cycle	≤ 0.5 ± 5 %
Interfaces	
Communication interface	Incremental
Communication Interface detail	HTL / Push pull
Number of signal channels	6-channel
Initialization time	< 3 ms
Output frequency	≤ 300 kHz
Load current	≤ 30 mA
Power consumption	< 0.5 W (without load)
Electrical data	
Connection type	Cable, 8-wire, universal, 1.5 m
Supply voltage	7 30 V
Reference signal, number	1
Reference signal, position	90°, electric, logically gated with A and B
Reverse polarity protection	✓
Short-circuit protection of the outputs	✓ <sup>1)</sup>
MTTFd: mean time to dangerous failure	600 years (EN ISO 13849-1) <sup>2)</sup>

 $^{\left( 1\right) }$  The short-circuit rating is only given if Us and GND are connected correctly.

<sup>2)</sup> This product is a standard product and does not constitute a safety component as defined in the Machinery Directive. Calculation based on nominal load of components, average ambient temperature 40 °C, frequency of use 8760 h/a. All electronic failures are considered hazardous. For more information, see document no. 8015532.

Mechanical data

Mechanical design	Solid shaft, face mount flange
Shaft diameter	8 mm

 $^{(1)}$  Allow for self-heating of 3.3 K per 1,000 rpm when designing the operating temperature range.

 $^{\rm 2)}$  No permanent operation. Decreasing signal quality.

## DBS50E-S5EK01000 | DBS36/50

INCREMENTAL ENCODERS

Shaft length	15.5 mm
Weight	+ 180 g (with connecting cable)
Shaft material	Stainless steel
Flange material	Aluminum
Housing material	Aluminum
Material, cable	PVC
Start up torque	+ 0.9 Ncm (+20 °C)
Operating torque	0.6 Ncm (+20 °C)
Permissible Load capacity of shaft	30 N (axial) 50 N (radial)
Operating speed	6,000 min <sup>-1 1)</sup>
Maximum operating speed	8,000 min <sup>-1 2)</sup>
Moment of inertia of the rotor	0.65 gcm <sup>2</sup>
Bearing lifetime	2 x 10^9 revolutions
Angular acceleration	≤ 500,000 rad/s²

 $^{\rm (1)}$  Allow for self-heating of 3.3 K per 1,000 rpm when designing the operating temperature range.

<sup>2)</sup> No permanent operation. Decreasing signal quality.

#### Ambient data

EMC	According to EN 61000-6-2 and EN 61000-6-3 (class A)
Enclosure rating	IP65
Permissible relative humidity	90 % (Condensation not permitted)
Operating temperature range	-20 °C +85 °C, -35 °C +95 °C on request
Storage temperature range	-40 °C +100 °C, without package
Resistance to shocks	100 g, 6 ms (EN 60068-2-27)
Resistance to vibration	20 g, 10 Hz 2,000 Hz (EN 60068-2-6)

#### Classifications

ECI@ss 5.0	27270501
ECI@ss 5.1.4	27270501
ECI@ss 6.0	27270590
ECI@ss 6.2	27270590
ECI@ss 7.0	27270501
ECI@ss 8.0	27270501
ECI@ss 8.1	27270501
ECI@ss 9.0	27270501
ECI@ss 10.0	27270501
ECI@ss 11.0	27270501
ECI@ss 12.0	27270501
ETIM 5.0	EC001486
ETIM 6.0	EC001486
ETIM 7.0	EC001486
ETIM 8.0	EC001486

## DBS50E-S5EK01000 | DBS36/50

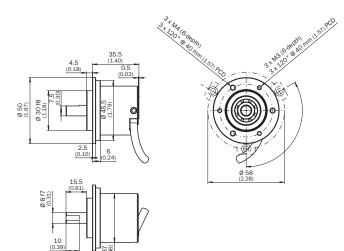
**INCREMENTAL ENCODERS** 

UNSPSC 16.0901

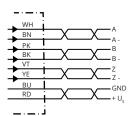
#### 41112113

#### Dimensional drawing (Dimensions in mm (inch))

Face mount flange




#### **PIN** assignment



Wire colors (ca- ble connection)	Male connec- tor M12, 8-pin	Male connec- tor M23, 12-pin	TTL/HTL 6- channel signal	Explanation	
Brown	1	6	A-	Signal wire	
White	2	5	А	Signal wire	
Black	3	1	В-	Signal wire	
Pink	4	8	В	Signal wire	
Yellow	5	4	Z-	Signal wire	
Purple	6	3	Z	Signal wire	
Blue	7	10	GND	Ground connection	
Red	8	12	+U <sub>s</sub>	Supply voltage	
-	-	9	Not assigned	Not assigned	
-	-	2	Not assigned	Not assigned	
-	-	11	Not assigned	Not assigned	
-	-	7	Not assigned	Not assigned	
Screen	Screen	Screen	Screen	Screen connected to encoder housing	

#### Diagrams

Signal outputs for electrical interfaces TTL and HTL



Cw with view on the encoder shaft in direction "A", compare dimensional drawing.

Supply voltage	Output	
4.5 V5.5 V	TTL/RS422	
7 V30 V	TTL/RS422	
7 V30 V	HTL/Push Pull	
7 V27 V	HTL/push pull, 3 channel	
4.5 V5.5 V	Open Collector NPN, 3 channel	
4.5 V30 V	Open Collector NPN, 3 channel	

#### Recommended accessories

Other models and accessories → www.sick.com/DBS36\_50

	Brief description	Туре	Part no.			
Plug connecto	Plug connectors and cables					
	Head A: male connector, M12, 8-pin, straight, A-coded Cable: Incremental, shielded	STE-1208-GA01	6044892			
to	Head A: male connector, M23, 12-pin, straight Cable: HIPERFACE <sup>®</sup> , SSI, Incremental, shielded	STE-2312-G01	2077273			
		STE-2312-GX	6028548			

# SICK AT A GLANCE

SICK is one of the leading manufacturers of intelligent sensors and sensor solutions for industrial applications. A unique range of products and services creates the perfect basis for controlling processes securely and efficiently, protecting individuals from accidents and preventing damage to the environment.

We have extensive experience in a wide range of industries and understand their processes and requirements. With intelligent sensors, we can deliver exactly what our customers need. In application centers in Europe, Asia and North America, system solutions are tested and optimized in accordance with customer specifications. All this makes us a reliable supplier and development partner.

Comprehensive services complete our offering: SICK LifeTime Services provide support throughout the machine life cycle and ensure safety and productivity.

For us, that is "Sensor Intelligence."

# WORLDWIDE PRESENCE:

Contacts and other locations -www.sick.com



Online data sheet

